
# 101 Fast, Good, Cheap Hacks to Write Killer Sales Letters

Writing killer sales letters is essential for driving sales and growing your business. But what if you don't have the time or money to hire a professional copywriter? No problem! With these 101 fast, good, cheap hacks, you can write sales letters that convert like crazy.



101 Fast, Good, Cheap Hacks for Writing a KILLER

Sales Letter by Jack Turk

🚖 🚖 🚖 🚖 4.5 out of 5		
Language	: English	
File size	: 871 KB	
Text-to-Speech	: Enabled	
Screen Reader	: Supported	
Enhanced typesetting	: Enabled	
Word Wise	: Enabled	
Print length	: 136 pages	
Lending	: Enabled	



### Persuasive Writing Techniques

- 1. Use a strong headline. Your headline is the first thing potential customers will see, so make sure it's attention-grabbing and relevant to their needs.
- 2. **Start with a hook.** Grab your reader's attention with a story, a question, or a startling statistic.

- 3. Use emotional language. People make decisions based on emotions, so use language that appeals to their hopes, fears, and desires.
- 4. **Provide social proof.** Testimonials, case studies, and reviews from satisfied customers can help build credibility and trust.
- 5. Use a call to action. Tell your reader what you want them to do, whether it's to buy your product, visit your website, or call your number.

#### **Practical Design Tips**


- 6. **Use white space.** White space makes your sales letter more readable and visually appealing.
- 7. Use fonts that are easy to read. Avoid using fancy or decorative fonts that can be difficult to read.
- 8. **Use contrasting colors.** Use contrasting colors for your text and background to make your sales letter more readable.
- 9. Use images and graphics. Images and graphics can help break up your text and make your sales letter more visually appealing.
- 10. Use a strong call to action button. Your call to action button should be easy to find and visually appealing.

#### **Fast and Cheap Hacks**

- 11. Use a sales letter template. There are many free and paid sales letter templates available online that you can use to save time.
- 12. **Repurpose old content.** If you have written a blog post or article on a related topic, you can repurpose it into a sales letter.

- 13. **Use a swipe file.** A swipe file is a collection of sales letters that you have found to be effective. You can use these letters as inspiration for your own writing.
- 14. Get feedback from others. Ask a friend, family member, or colleague to read your sales letter and give you feedback.
- 15. Proofread your work carefully. Make sure your sales letter is free of errors in grammar, spelling, and punctuation.

Writing killer sales letters doesn't have to be difficult or expensive. By following these 101 fast, good, cheap hacks, you can write sales letters that convert like crazy. So what are you waiting for? Start writing today!




#### 101 Fast, Good, Cheap Hacks for Writing a KILLER

Sales Letter by Jack Turk 🔶 🚖 🚖 🌟 🌸 4.5 out of 5 Language : English

File size	;	871 KB
Text-to-Speech	;	Enabled
Screen Reader	:	Supported
Enhanced typesetting	:	Enabled
Word Wise	;	Enabled
Print length	:	136 pages
Lending	:	Enabled





## Freddie and Bibelle: The Big Feather Drum

A Charming and Entertaining Picture Book for Young Children Freddie and Bibelle: The Big Feather Drum is a delightful picture...



## Web to Web for Beginners: A Comprehensive Guide to Inter-Web Connectivity

In today's interconnected world, websites and applications are becoming increasingly reliant on each other to provide seamless and powerful experiences to users. This is...